

SCHARP at FRED HUTCH

Viewing data at the intersection between roles By Lloyd Albin



Where to find this presentation:

Blog

• <u>http://lloyd.thealbins.com/intersection%20between%20roles</u>

Additional notes in the note section of the slide when you see this icon () in the upper right corner of the slide.

- Presentation (with PowerPoint & SQL Files)
 - <u>http://lloyd.thealbins.com/intersection%20between%20roles%20presentation</u>



What this presentation covers:

- We ran across a use case where we needed to restrict people's access to the data by requiring them to belong to 2 or more groups. PostgreSQL by default does not support this.
- The role permissions in Postgres only supports OR. This use case needs to support AND.
- The Blog was my response to the developers on how to do this and which method was the best and/or fastest method.
- In our use case, we wanted the user to SELECT on a table and return an error if the user did not have the correct rights instead of returning an empty table.
- This is because, if you have a table containing adverse events, it could jeopardize human safety if users thought there were no adverse events, when, in fact, it's just that they didn't have permission to see the adverse events.



Symbol Key:

• These symbols will be used on many of the future slides.

lcon	Meaning
	Table
	View
f(x)	Function
\bigcirc	Normal Table Owner
•	Table must be owned by Superuser
\bigotimes	No Data
	Can view empty data set
	Can view data set with data
:	Happy with Results
	Un-Happy with Results



Criteria:

Our Criteria							
		Object	Empty Table / With Data				
	SELECT's on	owned by table_owner	Un- Privileged User	Partial Privileged User	Privileged User	Superuser	Table Owner
CRITERIA		Ø	⊗	8			

- This is what was wished for, but is not possible. Now we need to figure out what we can accomplish and how it affects performance.
- Any Ideas?





Check users Groups

What we need to find out is, does this user belong to these roles/groups. As normal, there are several ways to ask this question. While style 1 works, the more groups that you need to check against the uglier the code becomes. While I am told two groups right now, I can see a possibility of more than two in the future.

Style 2 is cleaner code and handles more than two roles/groups easily.

I run into some issues along the way, such as using the WHERE clause in the views/rules using the functions. This does not work, because the WHERE clause does not get evaluated when the source table is empty. This is why I moved the function to act as a source table within the views/rules so that it would get evaluated every time and throw errors when there was partial permissions.

- Check Group Permissions - Style 1 RELECT CASE WHEN

```
pg_has_role(current_user, 'group_a', 'MEMBER') IS TRUE
AND pg_has_role(current_user, 'group_b', 'MEMBER') IS TRUE
THEN TRUE
ELSE FALSE
END AS check;
```

```
-- Check Group Permissions - Style 2
SELECT (array_agg(role_name::text) @>
    ARRAY['group_a', 'group_b']) AS check
    FROM information_schema.applicable_roles
    WHERE grantee = current user;
```



Setup for all examples



When I show each sample set in this presentation, you will need to start with an empty database and run this generic setup for each of the examples.

- -- Setup for all examples
- -- Create a new database and then login as the superuser
- -- This allows us to switch roles easily for testing
- -- Create the accounts needed for this test

CREATE ROLE group_a;

```
CREATE ROLE group_b;
```

CREATE ROLE user_a WITH INHERIT IN ROLE group_a, group_b; CREATE ROLE user b WITH INHERIT IN ROLE group a;

```
CREATE ROLE user_c;
```

```
CREATE ROLE table owner;
```

```
-- Change to the table owner to create the table and insert the data SET ROLE table owner;
```

```
CREATE TABLE public.test (
id INTEGER,
string TEXT
```

);

INSERT INTO public.test VALUES

- (1, 'testing')
- (2, 'more testing')
- (3, 'even more testing');



TABLE

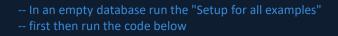


Setup for Table

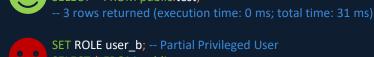
The problem with the plain TABLE is that if you only belong to one of the two group, you can view the data. We want to enforce that you must belong to both groups. This means that a plain table with normal permissions will not work for what we want.

The con's:

• Can view the data if you have partial permissions.



-- Grant both groups SELECT permissions on the table GRANT SELECT ON public.test TO group_a; GRANT SELECT ON public.test TO group_b;



• •

SET ROLE user_b; -- Partial Privileged User SELECT * FROM public.test; -- 3 rows returned (execution time: 0 ms; total time: 0 ms)



SET ROLE user_c; -- Un-Privileged User SELECT * FROM public.test; -- ERROR: permission denied for relation test

SET ROLE user_a; -- Privileged User

SELECT * FROM public.test:



SET ROLE group_a; -- 1st Group SELECT * FROM public.test; -- 3 rows returned (execution time: 0 ms; total time: 0 ms)



SET ROLE group_b; -- 2nd Group SELECT * FROM public.test; -- 3 rows returned (execution time: 0 ms; total time: 16 ms)



SET ROLE table_owner; -- Table Owner SELECT * FROM public.test; -- 3 rows returned (execution time: 0 ms; total time: 16 ms)



SET ROLE postgres; -- Superuser SELECT * FROM public.test; -- 3 rows returned (execution time: 0 ms; total time: 15 ms)



Results:

Our Criteria								
Style	User	Object owned by table_owner	Empty Table /	Empty Table / With Data				
	SELECT's on		Un- Privileged User	Partial Privileged User	Privileged User	Superuser	Table Owner	
CRITERIA		Ø	\bigotimes	\bigotimes				
Feature Cha	rt							
Style	User	Object	Empty Table /	With Data				
	SELECT's on	owned by table_owner	Un- Privileged user_c	Partial Privileged user_b	Privileged user_a	Superuser	Table Owner	
TABLE		0	8					

• With the Table, user_b who belongs to only one of the two groups can read the table. This is a security issue.



VIEW



Setup for View



For this method, no SELECT permissions are granted on the table. Instead, there's a view to the table and each role is granted separately. The role intersection check is implemented in a LEFT JOIN. The problem with the VIEW is that if you only belong to one of the two groups, you see an empty dataset instead of knowing that you did not have the correct permissions.

The con's:

• Empty table returned when you don't have all the correct permissions instead of an error message.

- -- In an empty database run the "Setup for all examples"
- -- first then run the code below

```
SET ROLE table_owner;
```

CREATE OR REPLACE VIEW public.test_view AS SELECT a.* FROM public.test a LEFT JOIN (SELECT (array_agg(role_name::text) @> ARRAY['group_a', 'group_b']) AS check FROM information_schema.applicable_roles WHERE grantee = current_user) b ON (TRUE) WHERE b.check = TRUE; GRANT SELECT ON public.test_view TO group_a; GRANT SELECT ON public.test_view TO group_b;



Check with Dataset

Check with Empty Data Set



SET ROLE user a; -- Privilaged User SELECT * FROM public.test view; -- 3 rows returned (execution time: 0 ms: total time: 16 ms)



SET ROLE user b; -- Partial Privilaged User SELECT * FROM public.test_view; -- Empty set (execution time: 0 ms; total time: 32 ms)



SET ROLE user c; -- Un-Privilaged User SELECT * FROM public.test view; -- ERROR: permission denied for relation test



SET ROLE group a; -- 1st Group SELECT * FROM public.test view; -- Empty set (execution time: 0 ms; total time: 16 ms)



SET ROLE group b; -- 2nd Group SELECT * FROM public.test view; -- Empty set (execution time: 0 ms; total time: 16 ms)



SET ROLE table owner; -- Table Owner SELECT * FROM public.test view; -- Empty set (execution time: 0 ms; total time: 16 ms)



SET ROLE postgres; -- Superuser SELECT * FROM public.test view; -- Empty set (execution time: 0 ms; total time: 15 ms)



-- Check to see what happens with an empty dataset SET ROLE table owner; TRUNCATE TABLE public.test;



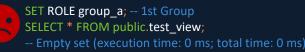
SET ROLE user a; -- Privilaged User SELECT * FROM public.test view; -- Empty set (execution time: 0 ms; total time: 16 ms)



SET ROLE user b; -- Partial Privilaged User SELECT * FROM public.test view; -- Empty set (execution time: 0 ms; total time: 16 ms)



SET ROLE user c; -- Un-Privilaged User SELECT * FROM public.test view; -- ERROR: permission denied for relation test





SET ROLE group b; -- 2nd Group SELECT * FROM public.test view; -- Empty set (execution time: 0 ms; total time: 0 ms)



SET ROLE table owner; -- Table Owner SELECT * FROM public.test view; -- Empty set (execution time: 0 ms; total time: 0 ms)



SET ROLE postgres; -- Superuser SELECT * FROM public.test view; -- Empty set (execution time: 0 ms; total time: 0 ms)

Results:

Our Criteria								
Style	User	Object owned by table_owner	Empty Table / With Data					
	SELECT's on		Un- Privileged User	Partial Privileged User	Privileged User	Superuser	Table Owner	
CRITERIA		Ø	\bigotimes	\bigotimes				
Feature Cha	rt							
Style	User	Object	Empty Table /	With Data				
	SELECT's on	owned by table_owner	Un- Privileged user_c	Partial Privileged user_b	Privileged user_a	Superuser	Table Owner	
VIEW	[à	Ø	8					

• With the View, user_b who belongs to only one of the two groups see's a blank data set assuming there are no records. This is actually wrong and needs to be prevented. It is also a security issue.



FUNCTION



Setup for Function

For this method, no SELECT permissions are granted on the table. Instead, there's a function that reads table and each role is granted separately on the function. The role intersection check is implemented inside the function. While a function may seem like a simple fix, it is not. Normally you would set the function to be owned by the table_owner and run as security definer. The problem with this is that the table_owner can't see the results from information_schema.applicable_roles for any other user but table_owner. This means that the function must be owned by a superuser and run as security definer for it to work properly. This is normally a bad practice, so I do not recommend this style.

 Function must be owned by a super user with execution as security definer



-- first then run the code below

```
SET ROLE postgres;
```

CREATE OR REPLACE FUNCTION public.test () RETURNS SETOF public.test AS \$bodv\$ check roles NAME[]; check roles = ARRAY['group a'::name, 'group b'::name]; SELECT ((SELECT array agg(role name::name) FROM information schema.applicable roles WHERE grantee = session user) @> check roles) AS security check INTO r; IF r.security check = TRUE THEN RETURN QUERY SELECT * FROM public.test; RAISE EXCEPTION 'test(): User: % is required to be a member of all of these groups: %', session user, check roles; \$body\$ STABLE CALLED ON NULL INPUT SECURITY DEFINER;



Check with Dataset

Check with Empty Data Set

GRANT EXECUTE ON FUNCTION public.test() TO group_a, group_b; REVOKE EXECUTE ON FUNCTION public.test() FROM PUBLIC;



SET SESSION AUTHORIZATION user_a; -- Privilaged User SELECT * FROM public.test(); -- 3 rows returned (execution time: 0 ms; total time: 15 ms)



SET SESSION AUTHORIZATION user_b; -- Partial Privilaged User SELECT * FROM public.test(); -- ERROR: test(): User: user b is required to be a member of all of these groups: {group a,group b}



- SET SESSION AUTHORIZATION user_c; -- Un-Privilaged User SELECT * FROM public.test(); -- ERROR: permission denied for function test
- SET SESSION AUTHORIZATION group_a; -- 1st Group SELECT * FROM public.test(); -- ERROR: test(): User: group_a is required to be a member of all of these groups: {group_a,group_b}



SET SESSION AUTHORIZATION group_b; -- 2nd Group SELECT * FROM public.test();

-- ERROR: test(): User: group_b is required to be a member of all of these groups: {group_a,group_b}



SET SESSION AUTHORIZATION table_owner; -- Table Owner SELECT * FROM public.test(); -- ERROR: permission denied for function test



SET SESSION AUTHORIZATION postgres; -- Superuser

- ERROR: test(): User: postgres is required to be a member of all of these groups: {group_a,group_b}

-- Check to see what happens with an empty dataset SET ROLE table_owner; TRUNCATE TABLE public.test;



SET SESSION AUTHORIZATION user_a; -- Privilaged User SELECT * FROM public.test(); -- Empty set (execution time: 0 ms; total time: 0 ms



SET SESSION AUTHORIZATION user_b; -- Partial Privilaged User SELECT * FROM public.test(); -- ERROR: test(): User: user_b is required to be a member of all of these groups: {group_a,group_b}

	SF
-	SE

T SESSION AUTHORIZATION user_c; -- Un-Privilaged User LECT * FROM public.test(); ERROR: permission denied for relation test



SET SESSION AUTHORIZATION group_a; -- 1st Group SELECT * FROM public.test(); -- ERROR: test(): User: group_a is required to be a member of all of these groups: {group_a,group_b}

		-
•	•	
5	/	

SET SESSION AUTHORIZATION group_b; -- 2nd Group SELECT * FROM public.test(); - EERROR: test(): User: group_b is required to be a member of all of these groups: {group_a,group_b}



SET SESSION AUTHORIZATION table_owner; -- Table Owner SELECT * FROM public.test(); -- ERROR: permission denied for function test



SET SESSION AUTHORIZATION postgres; -- Superuser SELECT * FROM public.test(); -- ERROR: test(): User: postgres is required to be a member of all of these groups: {group_a,group_b}



Results:

Our Criteria								
Style	User	Object owned by table_owner	Empty Table /	With Data				
	SELECT's on		Un- Privileged User	Partial Privileged User	Privileged User	Superuser	Table Owner	
CRITERIA		Ø	\bigotimes	\bigotimes				
Feature Cha	rt							
Style	User	Object	Empty Table /	e / With Data				
	SELECT's on	owned by table_owner	Un- Privileged user_c	Partial Privileged user_b	Privileged user_a	Superuser	Table Owner	
FUNCTION	f(x)	•	8	×		\bigotimes	×	

• With the Function, we have what we want, but I don't like the function having to run as a super user and there would be one function per table.



TABLE with POLICY



Setup for Table with Policy

For this method, each role is granted SELECT permissions on the table. The role intersection check is implemented in the policy. This is sort of an unconventional way of using Row Level Security. We can perform the test we want using a Policy which requires PostgreSQL 9.5+. The problem with this method is that it is a per row evaluation. This means that if the table is empty, the evaluation does not happen.

The con's:

• Empty table returned when you don't have all the correct permissions instead of an error message.

- -- In an empty database run the "Setup for all examples"
- -- first then run the code below

-- Grant both groups SELECT permissions on the table GRANT SELECT ON public.test TO group_a; GRANT SELECT ON public.test TO group b;

CREATE POLICY test_policy ON public.test USING ((SELECT array_agg(role_name::text) FROM information_schema.applicable_roles WHERE grantee = current_user) @> ARRAY['group_a', 'group_b']);

ALTER TABLE public.test ENABLE ROW LEVEL SECURITY;



Check with Dataset

Check with Empty Data Set



SET ROLE user a; -- Privilaged User SELECT * FROM public.test;

SET ROLE user b; -- Partial Privilaged User SELECT * FROM public.test;



- SET ROLE user c; -- Un-Privilaged User SELECT * FROM public.test;
- SET ROLE group a; -- 1st Group SELECT * FROM public.test;



SET ROLE group b; -- 2nd Group SELECT * FROM public.test;



SET ROLE table owner; -- Table Owner SELECT * FROM public.test;



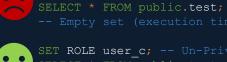
SET ROLE postgres; -- Superuser SELECT * FROM public.test;

SET ROLE table owner; TRUNCATE TABLE public.test;



•

SET ROLE user a; -- Privilaged User SELECT * FROM public.test;



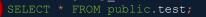
SET ROLE user c; -- Un-Privilaged User SELECT * FROM public.test;

SET ROLE user b; -- Partial Privilaged User

	SET	ROI	ĿΕ	ç
<u> </u>	SELE	ECT		I
\mathbf{Y}		Zmnt		

group a; -- 1st Group ROM public.test;









SET ROLE table owner; -- Table Owner SELECT * FROM public.test;



SET ROLE postgres; -- Superuser SELECT * FROM public.test;



Results:

Our Criteria	Our Criteria								
Style	User	Object owned by table_owner	Empty Table /	With Data					
	SELECT's on		Un- Privileged User	Partial Privileged User	Privileged User	Superuser	Table Owner		
CRITERIA		\bigcirc	\bigotimes	8					
Feature Cha	rt								
Style	User	Object	Empty Table / With Data						
	SELECT's on	owned by table_owner	Un- Privileged user_c	Partial Privileged user_b	Privileged user_a	Superuser	Table Owner		
TABLE with POLICY 9.5+		0							



TABLE with POLICY (FORCE'd)



Setup for Table with Policy using forced Row Level Security

For this method, each role is granted SELECT permissions on the table. The role intersection check is implemented in the policy and also enforced against the table owner. This is sort of an unconventional way of using Row Level Security. We can perform the test we want using a Policy which requires PostgreSQL 9.5+ and enforce the policy against the table owner.

The con's:

- Empty table returned when you don't have all the correct permissions instead of an error message.
- Table owner, does not have the rights to read, write, update, or delete the data.

- -- In an empty database run the "Setup for all examples"
- -- first then run the code below

-- Grant both groups SELECT permissions on the table GRANT SELECT ON public.test TO group_a; GRANT SELECT ON public.test TO group_b;

CREATE POLICY test_policy ON public.test USING ((SELECT array_agg(role_name::text) FROM information_schema.applicable_roles WHERE grantee = current_user) @> ARRAY['group_a', 'group_b']);

ALTER TABLE public.test ENABLE ROW LEVEL SECURITY;

ALTER TABLE public.test FORCE ROW LEVEL SECURITY;



Check with Dataset

Check with Empty Data Set



SET ROLE user a; -- Privilaged User SELECT * FROM public.test; 3 rows returned (execution time: 0 ms: total time: 0 ms)



SET ROLE user_b; -- Partial Privilaged User SELECT * FROM public.test; -- Empty set (execution time: 0 ms; total time: 0 ms)



SET ROLE user c; -- Un-Privilaged User SELECT * FROM public.test; - ERROR: permission denied for relation test



SET ROLE group_a; -- 1st Group SELECT * FROM public.test; Empty set (execution time: 0 ms; total time: 0 ms)



SET ROLE group b; -- 2nd Group SELECT * FROM public.test; -- Empty set (execution time: 0 ms; total time: 0 ms)



SET ROLE table owner; -- Table Owner SELECT * FROM public.test; Empty set (execution time: 0 ms; total time: 0 ms)



SET ROLE postgres; -- Superuser SELECT * FROM public.test; - 3 rows returned (execution time: 0 ms; total time: 0 ms) -- Check to see what happens with an empty dataset SET ROLE table owner; TRUNCATE TABLE public.test;



SET ROLE user a; -- Privilaged User SELECT * FROM public.test; Empty set (execution time: 0 ms: total time: 0 ms)

SET ROLE user_b; -- Partial Privilaged User SELECT * FROM public.test; -- Empty set (execution time: 0 ms; total time: 0 ms)



SET ROLE user_c; -- Un-Privilaged User SELECT * FROM public.test; -- ERROR: permission denied for relation test

SET ROLE group_a; -- 1st Group SELECT * FROM public.test; -- Empty set (execution time: 0 ms; total time: 0 ms)



SET ROLE group b; -- 2nd Group SELECT * FROM public.test: -- Empty set (execution time: 0 ms; total time: 0 ms)



SET ROLE table_owner; -- Table Owner SELECT * FROM public.test; - Empty set (execution time: 0 ms; total time: 0 ms)



SET ROLE postgres; -- Superuser SELECT * FROM public.test; Empty set (execution time: 0 ms; total time: 0 ms)



Results:

Our Criteria	Our Criteria								
Style	User	Object	Empty Table /	With Data					
	SELECT's on	owned by table_owner	Un- Privileged User	Partial Privileged User	Privileged User	Superuser	Table Owner		
CRITERIA		Ø	\bigotimes	\bigotimes					
Feature Cha	rt								
Style	User	Object	Empty Table / With Data						
	SELECT's on	owned by table_owner	Un- Privileged user_c	Partial Privileged user_b	Privileged user_a	Superuser	Table Owner		
TABLE with POLICY 9.5+		0							



TABLE with RULE



Setup for Table with Rule

For this method, no SELECT permissions are granted on the table. Instead, there's a rule/view to the table and each role is granted separately. The role intersection check is implemented in a WHERE clause of the rule. The problem with the RULE is that if you only belong to one of the two group, you get an empty dataset instead of an error message. Rules are how PostgreSQL implements views internally. Per the PostgreSQL Docs: "It is considered better style to write a CREATE VIEW command than to create a real table and define an ON SELECT rule for it."

The con's:

- Empty table returned when you don't have all the correct permissions instead of an error message.
- Must update the TABLE and RULE every time you change the underlying table structure.
- Once the RULE is applied, the TABLE turns into a VIEW.
- Must use DROP VIEW to get rid of the TABLE with



- -- In an empty database run the "Setup for all examples"
- -- first then run the code below

SET ROLE table_owner;

```
CREATE TABLE public.test_rule (LIKE public.test);
CREATE RULE "_RETURN" AS ON SELECT TO public.test_rule DO INSTEAD
SELECT * FROM public.test
WHERE (SELECT array_agg(role_name::text)
FROM information_schema.applicable_roles
WHERE grantee = current_user)
@> ARRAY['group_a', 'group_b'];
```

GRANT SELECT ON public.test_rule TO group_a; GRANT SELECT ON public.test_rule TO group_b;

Check with Dataset

Check with Empty Data Set



SET ROLE user a; -- Privilaged User SELECT * FROM public.test rule; 3 rows returned (execution time: 0 ms: total time: 0 ms)



SET ROLE user b; -- Partial Privilaged User SELECT * FROM public.test rule;



SET ROLE user c; -- Un-Privilaged User SELECT * FROM public.test rule; - ERROR: permission denied for relation test



SET ROLE group a; -- 1st Group SELECT * FROM public.test rule; - Empty set (execution time: 0 ms; total time: 0 ms)



SET ROLE group b; -- 2nd Group SELECT * FROM public.test rule; -- Empty set (execution time: 0 ms; total time: 0 ms)



SET ROLE table owner; -- Table Owner SELECT * FROM public.test rule; Empty set (execution time: 0 ms; total time: 0 ms)



SET ROLE postgres; -- Superuser SELECT * FROM public.test rule; Empty set (execution time: 0 ms; total time: 0 ms) -- Check to see what happens with an empty dataset SET ROLE table owner; TRUNCATE TABLE public.test;



SET ROLE user a; -- Privilaged User SELECT * FROM public.test rule; - Empty set (execution time: 0 ms; total time: 15 ms)



SET ROLE user b; -- Partial Privilaged User SELECT * FROM public.test rule; -- Empty set (execution time: 0 ms; total time: 15 ms)



SET ROLE user c; -- Un-Privilaged User SELECT * FROM public.test rule; -- ERROR: permission denied for relation test

SET ROLE group a; -- 1st Group SELECT * FROM public.test rule; -- Empty set (execution time: 0 ms; total time: 0 ms)



SET ROLE group b; -- 2nd Group SELECT * FROM public.test rule; -- Empty set (execution time: 0 ms; total time: 0 ms)



SET ROLE table owner; -- Table Owner SELECT * FROM public.test rule; - Empty set (execution time: 0 ms; total time: 0 ms)



SET ROLE postgres; -- Superuser SELECT * FROM public.test rule; Empty set (execution time: 0 ms; total time: 0 ms)



Results:

Our Criteria	Our Criteria								
Style	User	Object owned by table_owner	Empty Table /	Empty Table / With Data					
	SELECT's on		Un- Privileged User	Partial Privileged User	Privileged User	Superuser	Table Owner		
CRITERIA		O	\mathbf{x}	\mathbf{x}					
Feature Cha	rt								
Style	User	Object	Empty Table / With Data						
	SELECT's on	owned by table_owner	Un- Privileged user_c	Partial Privileged user_b	Privileged user_a	Superuser	Table Owner		
TABLE with RULE		\bigcirc	×						



VIEW with FUNCTION



For this method, no SELECT permissions are granted on the table. Instead, there's a view to the table and each role is granted separately. The role intersection check is implemented just before the LEFT JOIN. This causes the security_check function to always be checked even if the table is empty. This does enforce most of what we want. Just wish it appeared as a table.

The con's:

- Empty table returned when you don't have all the correct permissions instead of an error message.
- Table owner, does not have the rights to read, write, update, or delete the data.

-- In an empty database run the "Setup for all examples"

-- first then run the code below

SET ROLE table_owner;

CREATE OR REPLACE FUNCTION public.security check (check roles name []) RETURNS boolean AS \$body\$ DECLARE r RECORD: BEGIN -- Checks to see if NULL was passed IF array length(check roles, 1) IS NULL THEN RAISE EXCEPTION 'security check(): Must specify roles to be checked.'; END IF: -- Checks to see if any value in the array is NULL IF check roles @> ARRAY[NULL::name] THEN RAISE EXCEPTION 'security check(): NULL roles are not allowed in check roles: %', check roles; END IF; -- Check to see if the current user is a direct member of the check roles SELECT ((SELECT array_agg(role_name::name) FROM information_schema.applicable_roles WHERE grantee = current user) @> check roles) AS security check INTO r; IF r.security check = TRUE THEN -- current user was found to be a member of all check roles **RETURN TRUE;** ELSE -- current user was NOT found to be a member of all check roles RAISE EXCEPTION 'security check(): User: % is required to be a member of all of these groups: %', current user, check roles; END IF: END; \$body\$ LANGUAGE 'plpgsql' STABLE **CALLED ON NULL INPUT** SECURITY INVOKER;



Setup for View with Function



For this method, no SELECT permissions are granted on the table. Instead, there's a view to the table and each role is granted separately. The role intersection check is implemented just before the LEFT JOIN. This causes the security_check function to always be checked even if the table is empty. This does enforce most of what we want. Just wish it appeared as a table.

The con's:

- Empty table returned when you don't have all the correct permissions instead of an error message.
- Table owner, does not have the rights to read, write, update, or delete the data.

GRANT EXECUTE ON FUNCTION public.security_check(check_roles name []) TO PUBLIC;

CREATE OR REPLACE VIEW public.test_view AS SELECT a.* FROM public.security_check(ARRAY['group_a', 'group_b']) LEFT JOIN public.test a ON (TRUE) WHERE a.id IS NOT NULL;

GRANT SELECT ON public.test_view TO group_a; GRANT SELECT ON public.test_view TO group_b;



Check with Dataset

Check with Empty Data Set

SET ROLE user a; -- Privilaged User SELECT * FROM public.test view; - 3 rows returned (execution time: 0 ms: total time: 0 ms)



SET ROLE user b; -- Partial Privilaged User SELECT * FROM public.test view; ERROR: security check(): User: user b is required to be a member of all of these groups: {group a,group b}



SET ROLE user c; -- Un-Privilaged User SELECT * FROM public.test view; ERROR: permission denied for relation test



SET ROLE group a; -- 1st Group SELECT * FROM public.test view; ERROR: security check(): User: group a is required to be a member of all of these groups: {group a,group b}



SELECT * FROM public.test view; ERROR: security check(): User: group b is required to be a member of all of these groups: {group a,group b}

SET ROLE table owner; -- Table Owner SELECT * FROM public.test view;

- ERROR: security check(): User: table owner is required to be a member of all of these groups: group a, group b}



SELECT * FROM public.test view; ERROR: security_check(): User: postgres is required to be a member of all of these groups: {group_a,group_b} -- Check to see what happens with an empty dataset SET ROLE table owner; TRUNCATE TABLE public.test;



SET ROLE user a; -- Privilaged User SELECT * FROM public.test view; Empty set (execution time: 0 ms; total time: 0 ms)



• •

SET ROLE user_b; -- Partial Privilaged User SELECT * FROM public.test view; -- ERROR: security check(): User: user b is required to be a member of all of these groups: {group a,group b}



SET ROLE user c; -- Un-Privilaged User SELECT * FROM public.test view; -- ERROR: permission denied for relation test

SET ROLE group a; -- 1st Group SELECT * FROM public.test view; - ERROR: security check(): User: group a is required to be a member of all of these groups: {group a,group b}



SET ROLE group b; -- 2nd Group SELECT * FROM public.test view; - ERROR: security check(): User: group b is required to be a member of all of these groups: {group a,group b}

SET ROLE table owner; -- Table Owner

SELECT * FROM public.test view;

- ERROR: security check(): User: table owner is required to be a member of all of these groups: [group a,group b]



• •

SET ROLE postgres; -- Superuser

SELECT * FROM public.test view; - ERROR: security_check(): User: postgres is required to be a member of all of these groups: {group_a,group_b}



Results:

Our Criteria	Our Criteria								
Style	User	Object owned by table_owner	Empty Table /	Empty Table / With Data					
	SELECT's on		Un- Privileged User	Partial Privileged User	Privileged User	Superuser	Table Owner		
CRITERIA		O	\mathbf{x}	8					
Feature Cha	rt								
Style	User	Object	Empty Table /	With Data					
	SELECT's on	owned by table_owner	Un- Privileged user_c	Partial Privileged user_b	Privileged user_a	Superuser	Table Owner		
VIEW with FUNCTION	[à	\bigcirc	\mathbf{x}	\mathbf{x}		\bigotimes	8		



TABLE with POLICY and FUNCTION



Setup for Table with Policy and Function

For this method, each role is granted SELECT permissions on the table. The role intersection check is implemented in the policy as a call to the security check function. This is better than just having a table and policy because this method can throw errors for partial privileged users if there is data.

The con's:

- Empty table returned when you don't have all the • correct permissions instead of an error message.
- Table owner, does not have the rights to read, write, ۲ update, or delete the data.



-- In an empty database run the "Setup for all examples" -- first then run the code below

SET ROLE table owner;

CREATE OR REPLACE FUNCTION public.security check (check roles name []) RETURNS boolean AS \$body\$ DECLARE r RECORD: BEGIN -- Checks to see if NULL was passed IF array length(check roles, 1) IS NULL THEN RAISE EXCEPTION 'security check(): Must specify roles to be checked.'; END IF: -- Checks to see if any value in the array is NULL IF check roles @> ARRAY[NULL::name] THEN RAISE EXCEPTION 'security check(): NULL roles are not allowed in check roles; %', check roles; END IF; -- Check to see if the current user is a direct member of the check roles SELECT ((SELECT array agg(role name::name)) **FROM** information schema.applicable roles WHERE grantee = current user) @> check roles) AS security check INTO r; IF r.security_check = TRUE THEN -- current user was found to be a member of all check roles **RETURN TRUE:** ELSE -- current user was NOT found to be a member of all check roles RAISE EXCEPTION 'security check(): User: % is required to be a member of all of these groups: %', current user, check roles; END IF; END; \$bodv\$ LANGUAGE 'plpgsql' STABLE CALLED ON NULL INPUT SECURITY INVOKER © Fred Hutchinson Cancer Research Cente

Setup for Table with Policy and Function



GRANT EXECUTE ON FUNCTION public.security_check(check_roles name []) TO PUBLIC;

-- Grant both groups SELECT permissions on the table GRANT SELECT ON public.test TO group_a; GRANT SELECT ON public.test TO group_b;

CREATE POLICY test_policy ON public.test USING (public.security_check(ARRAY['group_a'::name, 'group_b'::name]));

ALTER TABLE public.test ENABLE ROW LEVEL SECURITY;



Check with Dataset

Check with Empty Data Set



SET ROLE user a; -- Privilaged User SELECT * FROM public.test; 3 rows returned (execution time: 0 ms: total time: 15 ms)



SET ROLE user_b; -- Partial Privilaged User SELECT * FROM public.test; - ERROR: security check(): User: user b is required to be a member of all of these groups: {group a,group b}



SET ROLE user c; -- Un-Privilaged User SELECT * FROM public.test; ERROR: permission denied for relation test

SET ROLE group a; -- 1st Group SELECT * FROM public.test; ERROR: security check(): User: group a is required to be a member of all of these groups: {group a,group b}



SET ROLE group b; -- 2nd Group SELECT * FROM public.test: ERROR: security check(): User: group b is required to be a member of all of these groups: {group a,group b}



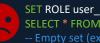
SET ROLE table owner; -- Table Owner SELECT * FROM public.test; - 3 rows returned (execution time: 0 ms; total time: 0 ms)



SET ROLE postgres; -- Superuser SELECT * FROM public.test; 3 rows returned (execution time: 0 ms; total time: 16 ms) -- Check to see what happens with an empty dataset SET ROLE table owner; TRUNCATE TABLE public.test;



SET ROLE user a; -- Privilaged User SELECT * FROM public.test; Empty set (execution time: 0 ms; total time: 0 ms)



SET ROLE user_b; -- Partial Privilaged User SELECT * FROM public.test; -- Empty set (execution time: 0 ms; total time: 0 ms)



SET ROLE user c; -- Un-Privilaged User SELECT * FROM public.test; -- ERROR: permission denied for relation test

SET ROLE group_a; -- 1st Group SELECT * FROM public.test; -- Empty set (execution time: 0 ms; total time: 0 ms)

SET ROLE group b; -- 2nd Group SELECT * FROM public.test: -- Empty set (execution time: 0 ms; total time: 0 ms)



SET ROLE table_owner; -- Table Owner SELECT * FROM public.test; Empty set (execution time: 0 ms; total time: 0 ms)



SET ROLE postgres; -- Superuser SELECT * FROM public.test; Empty set (execution time: 0 ms; total time: 0 ms)



Results:

Our Criteria									
Style	User SELECT's on	Object owned by table_owner	Empty Table / With Data						
			Un- Privileged User	Partial Privileged User	Privileged User	Superuser	Table Owner		
CRITERIA		O	×	8		8			
Feature Chart									
Style	User SELECT's on	Object owned by table_owner	Empty Table / With Data						
			Un- Privileged user_c	Partial Privileged user_b	Privileged user_a	Superuser	Table Owner		
TABLE with POLICY and FUNCTION				L 🔀					



Speed Test



The table policy is a per row item, you will want to understand how this affects performance. In this test we will add 10 millions rows of data and then test with and without using a policy several times. We can that the row level security adds about 3-5 seconds for 10 million rows. Because the function is set as STABLE, this also means that it will only be evaluated once, thereby saving some time over having to be run for every row. -- Continuing from the previous test.

SET ROLE table_owner; WITH RECURSIVE t(n) AS (VALUES (1) UNION ALL SELECT n+1 FROM t WHERE n < 10000000

INSERT INTO public.test SELECT n, 'testing' FROM t;

SET ROLE user_a; CREATE TABLE test2 AS SELECT * FROM public.test; -- Query OK, 10000000 rows affected (execution time: 11.014 sec; total time: 11.014 sec)

SET ROLE table_owner; ALTER TABLE public.test DISABLE ROW LEVEL SECURITY; SET ROLE user_a; CREATE TABLE test3 AS SELECT * FROM public.test; -- Query OK, 10000000 rows affected (execution time: 8.159 sec; total time: 8.159 sec)

SET ROLE table_owner; ALTER TABLE public.test ENABLE ROW LEVEL SECURITY; SET ROLE user_a; CREATE TABLE test4 AS SELECT * FROM public.test; -- Query OK, 10000000 rows affected (execution time: 13.104 sec; total time: 13.104 sec)

SET ROLE table_owner; ALTER TABLE public.test DISABLE ROW LEVEL SECURITY; SET ROLE user_a; CREATE TABLE test5 AS SELECT * FROM public.test; -- Query OK, 10000000 rows affected (execution time: 8.315 sec; total time: 8.315 sec)



TABLE with RULE and FUNCTION



Setup for Table with Rule and Function

For this method, no SELECT permissions are granted on the table. Instead, there's a view to the table and each role is granted separately. The role intersection check is implemented just before the LEFT JOIN. This causes the security_check function to always be checked even in the table is empty. The problem with this method is that it is a per row evaluation.

The con's:

- Table owner, does not have the rights to read, write, ۲ update, or delete the data.
- Once the RULE is applied, the TABLE turns into a ۲ VIEW.
- Must use DROP VIEW to get rid of the TABLE with ۲ RULE.

-- In an empty database run the "Setup for all examples" -- first then run the code below

SET ROLE table owner;

CREATE OR REPLACE FUNCTION public.security check (check roles name []) RETURNS boolean AS \$body\$ DECLARE r RECORD: BEGIN -- Checks to see if NULL was passed IF array length(check roles, 1) IS NULL THEN RAISE EXCEPTION 'security check(): Must specify roles to be checked.'; END IF: -- Checks to see if any value in the array is NULL IF check roles @> ARRAY[NULL::name] THEN RAISE EXCEPTION 'security check(): NULL roles are not allowed in check roles: %', check roles; END IF; -- Check to see if the current user is a direct member of the check roles SELECT ((SELECT array agg(role name::name) FROM information schema.applicable roles WHERE grantee = current user) @> check roles) AS security check INTO r; IF r.security_check = TRUE THEN -- current user was found to be a member of all check roles **RETURN TRUE:** ELSE -- current user was NOT found to be a member of all check roles RAISE EXCEPTION 'security check(): User: % is required to be a member of all of these groups: %', current user, check roles; END IF; END; \$bodv\$ LANGUAGE 'plpgsql' STABLE CALLED ON NULL INPUT SECURITY INVOKER © Fred Hutchinson Cancer Research Cente



For this method, no SELECT permissions are granted on the table. Instead, there's a view to the table and each role is granted separately. The role intersection check is implemented just before the LEFT JOIN. This causes the security_check function to always be checked even in the table is empty. The problem with this method is that it is a per row evaluation.

The con's:

- Table owner, does not have the rights to read, write, update, or delete the data.
- Once the RULE is applied, the TABLE turns into a VIEW.
- Must use DROP VIEW to get rid of the TABLE with RULE.

GRANT EXECUTE ON FUNCTION public.security_check(check_roles name []) TO PUBLIC;

```
DROP VIEW public.test_rule;
CREATE TABLE public.test_rule (LIKE public.test);
SELECT relname, relkind FROM pg_catalog.pg_class WHERE relname = 'test_rule';
/*
"relname" "relkind"
"test_rule" "r"
*/
CREATE RULE "_RETURN" AS ON SELECT TO public.test_rule DO INSTEAD
SELECT test.*
FROM public.security_check(ARRAY['group_a'::name, 'group_b'::name])
LEFT JOIN public.test ON (TRUE)
-- Where clause needed to prevent 1 row from being returned when test contains 0 rows
WHERE test.id IS NOT NULL;
```

SELECT relname, relkind FROM pg_catalog.pg_class WHERE relname = 'test_rule';
/*
"relname" "relkind"
"test_rule" "v"
*/

GRANT SELECT ON public.test_rule TO group_a; GRANT SELECT ON public.test_rule TO group_b;



Check with Dataset

Check with Empty Data Set

SET F SELE -- 3 r

SET ROLE user_a; -- Privilaged User SELECT * FROM public.test_rule; -- 3 rows returned (execution time: 0 ms; total time: 15 ms)



SET ROLE user_b; -- Partial Privilaged User
SELECT * FROM public.test_rule;
-- ERROR: security_check(): User: user_b is required to be a member of all of these groups: {group_a,group_b}



SET ROLE user_c; -- Un-Privilaged User SELECT * FROM public.test_rule; -- ERROR: permission denied for relation test

SET ROLE group_a; -- 1st Group SELECT * FROM public.test_rule; -- ERROR: security_check(): User: group_a is required to be a member of all of these groups: {group_a,group_b}



SET ROLE group_b; -- 2nd Group SELECT * FROM public.test_rule;

-- ERROR: security_check(): User: group_b is required to be a member of all of these groups: {group_a,group_b}



SET ROLE table_owner; -- Table Owner SELECT * FROM public.test rule;

-- ERROR: security_check(): User: table_owner is required to be a member of all of these groups: {group_a,group_b}



SET ROLE postgres; -- Superuser SELECT * FROM public.test rule;

- ERROR: security_check(): User: postgres is required to be a member of all of these groups: {group_a,group_b]

-- Check to see what happens with an empty dataset SET ROLE table_owner; TRUNCATE TABLE public.test;



SET ROLE user_a; -- Privilaged User SELECT * FROM public.test_rule; -- Empty set (execution time: 0 ms; total time: 16 ms)



SET ROLE user_b; -- Partial Privilaged User SELECT * FROM public.test_rule; -- ERROR: security_check(): User: user_b is required to be a member of all of these groups: {group_a,group_b}



SET ROLE user_c; -- Un-Privilaged User SELECT * FROM public.test_rule; -- ERROR: permission denied for relation test



SET ROLE group_a; -- 1st Group SELECT * FROM public.test_rule; -- ERROR: security_check(): User: group_a is required to be a member of all of these groups: {group_a,group_b}



• •

SET ROLE group_b; -- 2nd Group

SELECT * FROM public.test_rule; -- ERROR: security_check(): User: group_b is required to be a member of all of these groups: {group_a,group_b}



SELECT * FROM public.test rule;

-- ERROR: security_check(): User: table_owner is required to be a member of all of these groups: {group a,group b}



SET ROLE postgres; -- Superuser

SELECT * FROM public.test_rule;

-- ERROR: security_check(): User: postgres is required to be a member of all of these groups: {group_a,group_b}



Results:

Our Criteria									
Style	User SELECT's on	Object owned by table_owner	Empty Table / With Data						
			Un- Privileged User	Partial Privileged User	Privileged User	Superuser	Table Owner		
CRITERIA		\bigcirc	\bigotimes	8					
Feature Chart									
Style	User SELECT's on	Object owned by table_owner	Empty Table / With Data						
			Un- Privileged user_c	Partial Privileged user_b	Privileged user_a	Superuser	Table Owner		
TABLE with RULE and FUNCTION	۲ <u>م</u>	0	×	8		×	8		



Upgrading the Function



While we are only dealing with users that are directly granted access to the group, you may wish to deal with inherited roles. We can create a simple recursive function to lookup this information. Because the user is a member of these group, we can use the set role function to switch to that group to look up what groups that group belongs to, we just need to set the user back afterwards.

CREATE OR REPLACE FUNCTION public.applicable roles (lookup name) **RETURNS SETOF** information schema.applicable roles AS \$body\$ DECLARE original user NAME; r RECORD; BEGIN original user = current user; EXECUTE 'SET ROLE ' || quote ident(lookup); FOR r IN SELECT * FROM information_schema.applicable_roles WHERE grantee = current_user LOOP RETURN NEXT r; RETURN QUERY SELECT * FROM public.applicable roles(r.role name); END LOOP: EXECUTE 'SET ROLE ' || quote ident(original user); END; \$bodv\$ LANGUAGE 'plpgsql' VOLATILE **RETURNS NULL ON NULL INPUT** SECURITY INVOKER;



Upgrading the Function

We want to have the same permission denied errors that an unprivileged user would receive on a normal table. This can be achieved by passing in the relation, aka table or view name, into the function and then updating our error messages.

CREATE OR REPLACE FUNCTION public.security check (check roles name [], relation name) RETURNS boolean AS \$bodv\$ DECLARE r RECORD; BEGIN -- Checks to see if NULL was passed IF array length(check roles, 1) IS NULL THEN RAISE EXCEPTION 'check roles argument of security check() is null' USING ERRCODE = 'null value not allowed', HINT = 'security check(): Must specify roles to be checked.'; END IF; IF relation IS NULL THEN RAISE EXCEPTION 'relation argument of security check() is null' USING ERRCODE = 'null value not allowed', HINT = 'security check(): Must specify relation being checked.'; END IF; -- Check to see if the current user is a direct member of the check roles -- SELECT ((SELECT array agg(role name::name) FROM information schema.applicable roles WHERE SELECT ((SELECT array_agg(role_name::name) FROM public.applicable roles(current user)) @> check roles) AS security check INTO r; IF r.security check = TRUE THEN -- current user was found to be a member of all check roles **RETURN TRUE:** ELSE -- current user was NOT found to be a member of all check roles RAISE EXCEPTION 'permission denied for relation %', relation USING ERRCODE = 'insufficient_privilege', HINT = 'security_check(): User: ' || current_user || ' is required to be a member of all of these groups: {' || array to string(check roles, ',', 'NULL') || '}; END IF:

SET ROLE table owner;

END; \$body\$ LANGUAGE 'plpgsql' STABLE CALLED ON NULL INPUT SECURITY INVOKER;



Upgrading the Function



GRANT EXECUTE ON FUNCTION public.security_check(check_roles name [], relation name) TO PUBLIC;

SET ROLE user_b;

SELECT public.security_check(null, null);

- -- ERROR: check_roles argument of security_check() is null
- -- HINT: security_check(): Must specify roles to be checked.

SELECT public.security_check(ARRAY['group_a'::name, 'group_b'::name], null);

- -- ERROR: relation argument of security_check() is null
- -- HINT: security_check(): Must specify roles to be checked

SELECT public.security_check(ARRAY[null::name], 'test_rule'::name);

- -- ERROR: permission denied for relation test_rule
- -- HINT: security_check(): User: user_b is required to be a member of all of these groups: {NULL}

SELECT public.security_check(ARRAY['group_a'::name, 'group_b'::name], 'test_rule'::name)

- -- ERROR: permission denied for relation test_rule
- -- HINT: security_check(): User: user_b is required to be a member of all of these groups: {group_a,group_b}







Speed Testing

Thanks to Jeremy Schneider, Amazon AWS, for doing speed testing using PostgreSQL build version 10.4 from yum.postgresql.org.

Re-reading your blog, your code for speed testing does the trick and is a little nicer than my code. :) i could have just used that, tweaking for wider rows. I prefer this, and it's easy enough to do 'testing'||repeat('X',58).

insert into public.test
select random()*900000+100000, md5(random()::text)||repeat('X',58)
from generate_series(1,10000) g1
cross join generate_series(1,100) g2;

insert into public.test select * from public.test; insert into public.test select * from public.test;

select count(*) from test;
count

4,000,000 (1 row)

Time: 358.332 ms

select pg_relation_size('test');
pg_relation_size

504,127,488 (1 row)



Results & Speed Test:

SCHARP

at FRED HUTCH

aulti



Our Criteria									
Style		Object owned	Empty Table / With Dat	а				With Data	
		by table_owner	Un-Privileged User	Partial Privileged User	Privileged User	Superuser	Table Owner	Speed Test	
CRITERIA		\bigcirc	\bigotimes	8					
Feature Chart									
Style	User SELECT's	Object owned by table_owner	Empty Table / With Dat		With Data				
on	on		Un-Privileged user_c	Partial Privileged user_b	Privileged user_a	Superuser	Table Owner	Speed Test	
TABLE		\bigcirc	$\mathbf{\otimes}$					990.815 ms	
VIEW	<u>C</u>	Ø	\bigotimes					1,081.979 ms	
FUNCTION	f(x)	\bigcirc	$\mathbf{\otimes}$	\otimes		\bigotimes	8	2,093.991 ms	
TABLE with POLICY 9.5+		0	8					2,023.267 ms	
TABLE with POLICY (FORCE'd) 9.5+		0	8					2,028.994 ms	
TABLE with RULE	لم	0	\bigotimes					1,064.975 ms	
VIEW with FUNCTION	لم		8	8		⊗	8	1,255.351 ms ~1.25 s	
TABLE with POLICY and FUNCTION *		0	8					129,706.047 ms ~2.16 m	
TABLE with RULE and FUNCTION	<u>C</u> a	0	8	8		8	8	1,198.303 ms	

Conclusion



Take Away

- There is nothing that meets our full criteria.
- We ended up going with the View with Function due to the tighter security over the Table with Policy and Function.
- When querying as a partially privileged user, aka user_b, the Table with Policy and Function, we can get different results depending on the PostgreSQL version.
- Setting the volatility of the function to stable in PostgreSQL 9.6 will throw a permission denied error where as in PostgreSQL 10 you will get an empty table returned. My writing and testing was done in Postgres 9.4.



THANK YOU

